

EARNINGS CALL HY1 2022:

Sustained growth despite challenging markets




JDC's Earnings Call presented by





Responsible for Strategy, Sales, Products, IR/PR & Data Security

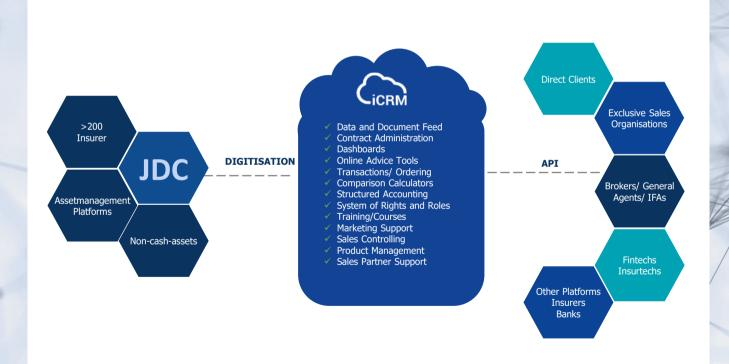


Responsible for IT, Operations and Finance

Platform technology

MAKING GERMAN INSURANCE DIGITAL





- JDC's platform is a market leader for the administration and processing of financial products and the #1 for insurance contracts.
- Currently there are 3.9M contracts on the platform.
- Next to increasing back office efficiency through digitalisation, JDC's solutions and iCRM also actively support the selling process for financial intermediaries.
- The platform's value is driven by JDC's IT stack, established relationships to more than 200 insurance companies and proven ability to connect into a wide range of verticals.
- JDC is trusted by clients from the banking and insurance industry as well as corporates and fintech companies.

JDC Group AG

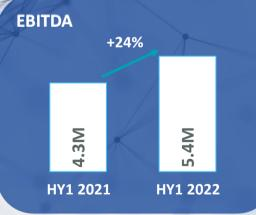
HIGHLIGHTS



- Despite all global economic difficulties, the positive development continued
- Turnover growth first half year 2022: +18.0% to 81.0m EUR
- EBITDA rises from 4.3 to 5.4m EUR (+24.2%) / compared to EBITDA FY 2021 8.3m
- Long-term growth path



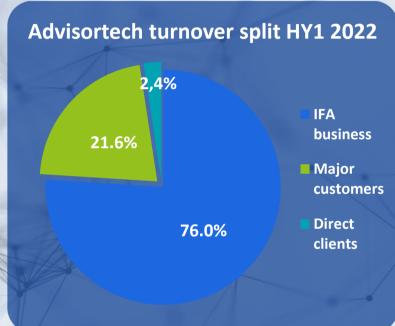




Composition of turnover growth & turnover







- Positive turnover development with an increase of 18% (from 68.6m to 81.0m)
- Traditional IFA business continues to grow strongly
- Major customer-business picks up speed and develops very satisfying

Already 22% of JDC's Advisortech turnover contributed by major customers

HY1 2022 IN NUMBERS – GROUP



in million EUR	Q2 2022	Q2 2021	Q2 2022 vs. Q2 2021	HY1 2022	HY1 2021	HY1 2022 vs. HY1 2021
Revenues	37.8	32.6	15.7%	81.0	68.6	18.0%
→ Advisortech	30.4	25.8	17.6%	67.5	56.4	19.5%
→ Advisory	9.0	9.0	0.1%	18.1	17.3	4.9%
→ Holding/IC	-1.7	-2.2	24.8%	-4.6	-5.1	10.2%
Gross profit	10.8	9.0	20.5%	23.9	18.9	26.6%
EBITDA	1.7	1.5	10.3%	5.4	4.3	24.2%
EBITA	0.6	0.7	-5.6%	3.4	2.8	23.5%
EBIT	0.1	0.2	-45.5%	2.4	1.9	25.4%





JDC Group AG

HY1 2022 IN NUMBERS – ADVISORTECH



ADVISORTECH	Q2 2022	Q2 2021	Q2 2022 vs. Q2 2021	HY1 2022	HY1 2021	HY1 2022 vs. HY1 2021
Revenues	30.4	25.8	17.6%	67.5	56.4	19.5%
Gross profit	8.1	6.6	22.8%	18.3	14.5	26.3%
Depreciation and amortization	-1.1	-1.0	-11.0%	-2.1	-1.8	-19.7%
Personell expenses	-4.6	-3.3	-40.2%	-9.1	-6.5	-40.0%
Other operating expenses	-2.0	-1.8	-6.0%	-3.9	-3.5	-12.1%
EBITDA	1.6	1.5	5.6%	5.3	4.5	17.7%
EBITA	0.9	0.8	11.4%	3.9	3.3	17.4%
EBIT	0.5	0.6	-3.8%	3.1	2.7	16.3%



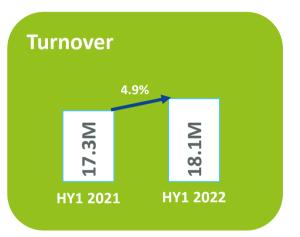


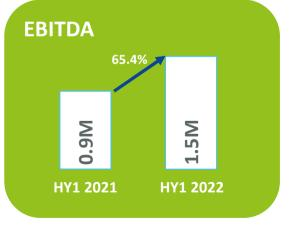
JDC Group AG

HY1 2022 IN NUMBERS – ADVISORY

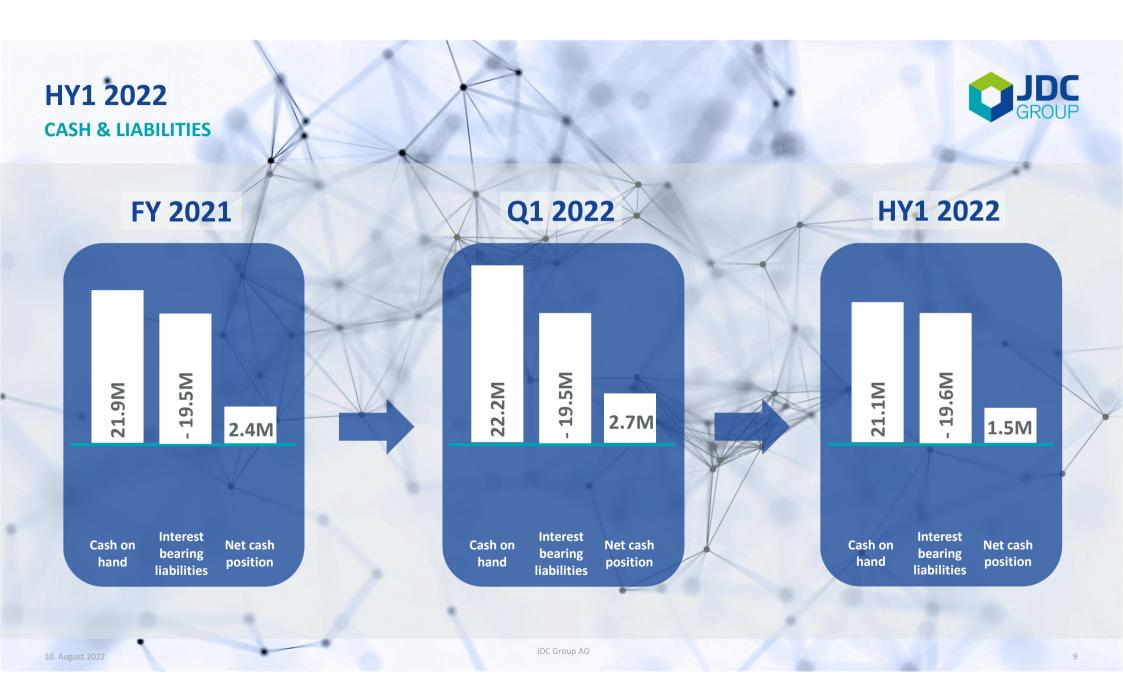


ADVISORY	Q2 2022	Q2 2021	Q2 2022 vs. Q2 2021	HY1 2022	HY1 2021	HY1 2022 vs. HY1 2021
Revenues	9.0	9.0	0.1%	18.1	17.3	4.9%
Gross profit	2.8	2.5	13.3%	5.7	4.6	23.7%
Depreciation and amortization	-0.3	-0.3	-19.0%	-0.6	-0.5	-20.9%
Personell expenses	-1.2	-1.1	-6.7%	-2.4	-2.0	-20.6%
Other operating expenses	-0.9	-0.8	-11.2%	-1.8	-1.7	-5.5%
EBITDA	0.7	0.5	30.1%	1.5	0.9	65.4%
EBITA	0.5	0.5	13.7%	1.1	0.6	80.5%
EBIT	0.4	0.3	40.2%	0.9	0.4	>100%





10. August 2022



HY1 2022 FURTHER FACTS



Bond 2019/2024



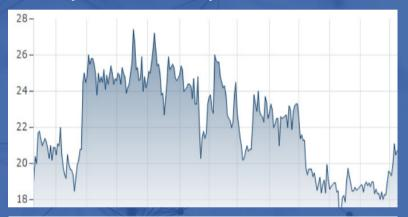
Quote: 101.00 % (August 09, 2022)

Volume: 25,000,000 EUR

coupon: 5.5% p.a

ISIN: DE000A2YN1M1

Development of share price



Price: 20.80 EUR (August 09, 2022)

546,275 own shares

Purchase price 7.06 per share

Reserves 7.5M / Share value 11.4M



Top award for comprehensive broker pool services

JDC GROUP

CURRENT AWARD FROM FINANZWELT





JDC delivers across the board for connected platform partners.

BEST ratings in 6 out of 7 possible categories.

- Marketing support
- Product range
- Processes/Services/Administration
- Software support/digitalization
- Sales support
- Training

Actual situation: employee benefits are becoming more important



JDC DOES NOT HAVE ITS OWN OFFER SO FAR



JDC Group AG

10. August 2022

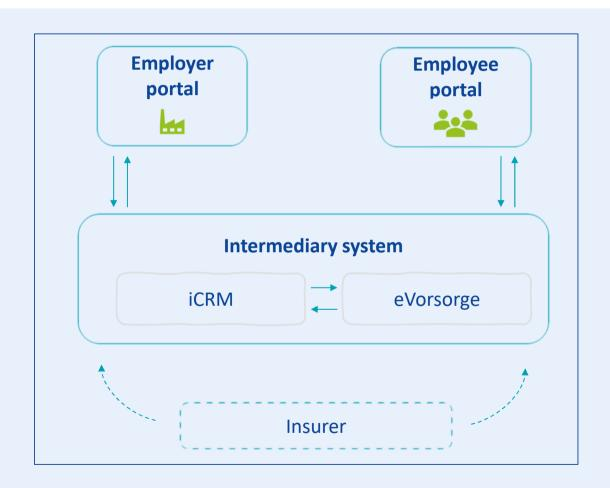
Digital platform for occupational pension provision



PLUG-INSURANCE

Joint venture of Jung, DMS & Cie. and eVorsorge Systems GmbH.

- The purpose of the business is the sale of a version of the eVorsorge system that has been preconfigured specifically for the subject of occupational pensions.
- The resulting occupational pensions business will be transacted by the JDC platform exclusively.
- Launch of the digital platform expected in the third quarter.



10. August 2022 JDC Group AG 14

New Platform Partner Ecclesia





- Ecclesia Group is the largest insurance broker in Germany with the focus on commercial and industrial insurance
 - Group Turnover 250m EUR
 - Balance Sheet Total 500m EUR, thereof Equity 380m EUR
- Ecclesia is owned by the Evangelical Church in Germany, the German Caritas Association e. V. and other church organizations
- Ecclesia and JDC agreed to a 5 year contract
- The Goal ist to manage the Ecclesia private customer business (not commercial or industrial) with the JDC platform for better customer service
 - Migrate private business from various subsidiaries to one platform
 - Digitize the private clients business
- Expected JDC Revenue: Single-digit million range



Joint Venture with Bain Capital & Great West

ROLLING UP THE BROKER MARKET

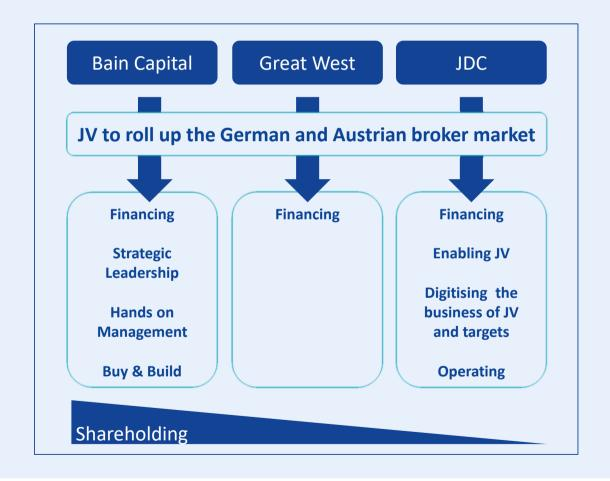


Broker market is consolidating with increasing speed. Big brokers gain from massive economies of scale. This offers a reasonable investment opportunity. Big investors enter germany to roll up the broker market:

- JDC startet JV with Bain and Great West.
 - Joint Venture is founded
 - · Bain is majority shareholder
 - CEO is appointed, but not published yet
 - Operational set up in progress exclusive agreement with JDC
 - First M&A transactions in 2023 planned
 - Scope: Germany & Austria

Goal:

building up one of the largest German (commercial) brokers within the next 5 years.

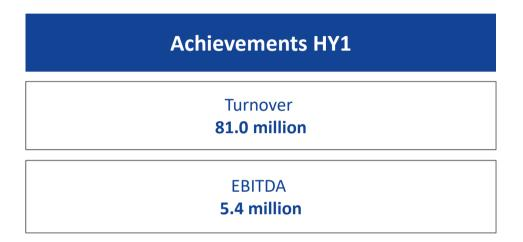


10. August 2022 JDC Group AG

Guidance 2022



Turnover 165 to 175 million EBITDA >11 million



Goals 2022

- Successful rollout of further savings banks in the Provinzial region
- Onboarding of other public insurers (e.g. VKB)
- Leverage existing partnerships and improve profitability ratios
- Add further major customers (e.g. Gothaer, Ecclesia)
- Meaningful success in the further technical development of the JDC platform (new features, further automation)



17



JDC's future business performance also depends on the further development of global economic environment, such as the course of the Corona pandemic, inflation, the current energy crisis or the development of the Ukraine war. Even if the business development has not been impaired so far, it is possible that the current influences will also affect JDC in the second half of the year.



Thank you for your attention!



Disclaimer



This presentation does not address the investment objectives or financial situation of any particular person or legal entity. Investors should seek independent professional advice and perform their own analysis regarding the appropriateness of investing in any of our securities.

While JDC Group AG has endeavored to include in this presentation information it believes to be reliable, complete and up-to-date, the company does not make any representation or warranty, express or implied, as to the accuracy, completeness or updated status of such information.

Some of the statements in this presentation may be forward-looking statements or statements of future expectations based on currently available information. Such statements naturally are subject to risks and uncertainties. Factors such as the development of general economic conditions, future market conditions, changes in capital markets and other circumstances may cause the actual events or results to be materially different from those anticipated by such statements.

This presentation serves information purposes only and does not constitute or form part of an offer or solicitation to acquire, subscribe to or dispose any, of the securities of JDC Group AG.

©JDC Group AG. All rights reserved.